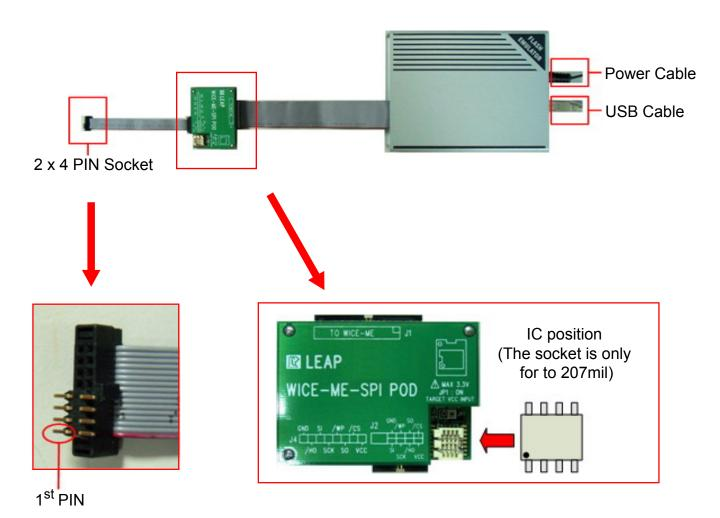






§ WICE-ME User's Guide **§**

WICE-ME-SPI Hardware Connection



1




§ WICE-ME User's Guide **§**


WICE-ME-FWH Hardware Connection

Please must pay attention on the 1st Pin connection.

1. Hard Type Adaptor



2. Flat Cable Adaptor





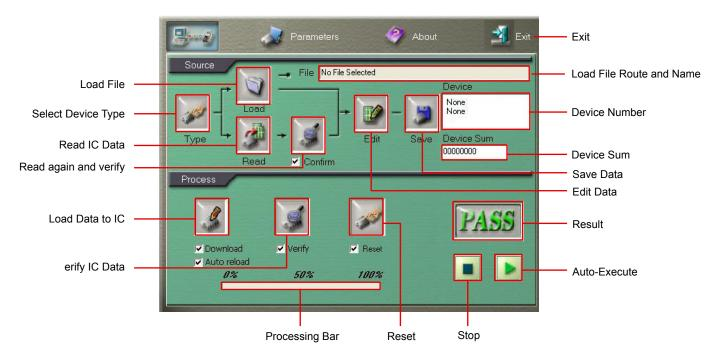
§ WICE-ME User's Guide **§**

WICE-ME-FWH POD illustration :



(Back)

(Front)



Operating Introduction

Operating Step:

- Step1: Select device.
- Step2: Execute Load and Read File for checking the checksum.
- Step3: Select function(Such as : Download, Verify, Reset, etc...).
- Step4: Select Auto-Execute.
- Step5: Start emulating if the result displays PASS.